Council Paper No. 61 of 1925.

MINES DEPARTMENT.

Administration	Report of th	ie Inspector	of Mines for	the year	1924
	l before the			ı the	
	29t	h May, 19	25.		

Previous Council Paper No. 41 of 1924.

Registered No. of Correspondence relating to the subject.—M.P. No. 4271/1925.

TRINIDAD.

PRINTED BY THE GOVERNMENT PRINTER,
GOVERNMENT PRINTING OFFICE.

1925.

MINES DEPARTMENT.

Administration Report of the Inspector of Mines for the year 1924.

Council Paper No. 61 of 1925. M.P. No. 4271/1925.

HONOURABLE COLONIAL SECRETARY,

I have the honour to submit, for the information of His Excellency the Governor, the following report on the work of the Mines Department for the year 1924.

THE PETROLEUM INDUSTRY.

2. I am glad to be able to report a very large increase in production of crude petroleum during 1924. This was the largest yet known being over 1,005,740 barrels more than won during the previous year.

During the period under review nearly all the oil companies operating in the Colony have carried out an active drilling programme, but owing to the prevailing financial conditions the increase in production has been due to the extension of already proven fields rather than to the opening up of new areas.

3. No new shipping or refining depots have been constructed during the past year though some additions have been made to existing installations. There are now four outlets for the shipping of petroleum products, viz.:—

Claxton Bay Trinidad Central Oilfields, Limited.

Pointe-a-Pierre Trinidad Leaseholds, Limited.

Brighton Trinidad Lake Petroleum Company, Ltd.

Point Fortin United British Refineries, Limited.

Each of these companies also possesses facilities for the refining of crude oil.

4. The exports of petroleum products show a large increase compared with last year, the figures being 113,000,000 gallons as against 85,000,000 for the year 1923.

It is of great interest to note that for the first time in the history of the Colony the exports of petroleum products were greater in value than the products of any other industry and formed over 30 per cent. of the total exports of the Colony. In 1924 petroleum products to the value of £1,367,160 were exported, compared with £1,276,850 for sugar, molasses and rum and £1,165,816 for cocoa. To realize the phenomenal increase of the importance of this industry to the Colony we have only to compare the figures of ten years ago; in 1914 the value of petroleum products exported was £67,345 and formed less than 3 per cent. of the total exports. The major portion of the export trade is in the form of oil fuel of which a large part is shipped to the admiralty under contract.

5. The following table will show the number of feet drilled and the quantity of oil produced during 1924 compared with the years 1922 and 1923:—

	YEAR ENDED 31ST DECEMBER, 1922.			ENDED 31ST MBER, 1923.	Year ended 3181 December, 1924.		
	Feet dr illed.	Oil won Brls. of 35 galls.	Feet dvilled.	Oil won Brls. of 35 galls.	Fect d vill ed.	Oil won Brls. of 35 galls.	
Crown Lands	 97,802	1,535,013	87,148	1,910,547	97,039	2,486,269	
Private Lands	 38,068	909,739	58,653	1,140,325	5 4,853	1,570,343	
	 135,870	2,444,752	145,801	3,050,872	151,892	4,056,612	

6. The total number of wells drilled in the Colony to 31st December, 1924, is 928 of which 596 are on Crown Lands. During the year under review 110 new wells were drilled, of which 76 were on Crown Lands and 34 on private lands, an increase of 2 compared with 1923. In 80 of these wells oil was struck.

- 7. The number of companies engaged in the mining of oil at the close of the year was 16 as against 17 at the end of 1923.
- 8. Royalty.—I am pleased to be able to report that there has been a very considerable increase in the royalty collected during the past year, the amount being £31,006 6s. 11d. as compared with £24,844 18s. 1d. for 1923.
- 9. WAYLEAVES.—The revenue obtained from wayleaves in respect of pipe lines along the Trinidad Government Railway and the public roads of the Colony has also shewn an increase. The amounts for the years 1923 and 1924 are as follows:—

		Tr	inidad Government Railway.	Roads.
1923	••••		£5,212 8s. 4d.	£2,153 8s. 4d.
1924		••••	£6,550 10s. 5d.	£2,740 9s. 8d.

- 10. FEES.—Fees charged for crossing the foreshore, the railway and the public roads amounted to £29.
 - 11. No new leases or licences were issued during the year.
- 12. Returns.—The various oil companies have regularly submitted to the department the returns required to be furnished by them.
- 13. Inspections.—A large number of inspections have been carried out by the officers of the department in connection with the various operations taking place on the fields, and I have much pleasure in reporting that the Managers co-operate with this department in endeavouring to carry out the provisions of the Ordinances and Regulations.
- 14. San Fernando Branch of the Department.—Toward the end of 1923 a small branch of the department was opened at San Fernando to deal with the conservation of oil and gas and other problems of the petroleum industry with which the department is concerned; a petroleum engineer, Mr. F. M. Ziegler, being in charge. The work of this branch expanded so rapidly that both additional staff and new office accommodation were found necessary. Mr. C. A. P. Southwell, M.C., B.Sc., Geologist, was transferred from the head office to this branch and has been stationed there during the whole of the period under review, with the exception of the last two months during which he was on leave of absence.

The offices occupied during the early part of the year proving too small, arrangements were made to move this branch into a portion of the Treasury building. These quarters are very satisfactory and it is hoped will prove adequate for many years.

Messrs. Ziegler and Southwell are engaged for a large part of the time on original research and I hope to be able to submit complete reports on the work undertaken during the early part of 1926.

A photograph of a part of the peg model room in which models of the underground conditions existing in the various oilfields are constructed by the officers in charge is enclosed herewith (Appendix E).*

PREVENTION OF ACCIDENTS ORDINANCE NO. 13 OF 1915.

15. During the period under review 85 factories in Trinidad and 17 in Tobago were worked. Taking the factories as a whole the owners and managers co-operate satisfactorily with the department in ensuring safety to the workmen in their employment.

QUARRIES.

16. The remarks made in my last report on this subject still hold good. With very few exceptions, the quarries at present being worked in the Colony are relatively unimportant. From the inspections which have been made they have been found to be worked in most cases in a careful manner. The number of quarries in operation during the year 1924 was 70 compared with 69 in 1923.

* Not printed.

PETROLEUM ORDINANCE NO. 20 OF 1915.

17. The premises in which the various products of petroleum are stored have been carefully inspected, and it is satisfactory to note that as a rule great care has been taken to ensure safety.

ASPHALT INDUSTRY ORDINANCE NO. 10 OF 1906.

18. No asphalt has been dug on the village lots at La Brea since 1914.

APPENDICES.

- 19. Appendix A shews the list of oil companies operating in the Colony during the year 1924.
- 20. In Appendix B will be found the daily average number of persons employed in oilfields and quarries and the quantity and value of minerals obtained during the period under review.
- 21. A comparative statement of the oil produced, refined and exported is shewn in Appendix C.
- 22. Appendix D consists of a series of charts depicting in graphical form the progress made in various industries during the past few years.

STAFF.

23. No additions to the permanent staff were made during 1924. Mr. C. A. P. Southwell, Geologist, was re-engaged for a period of two years from 20th December last, to collaborate with Mr. Ziegler in undertaking the special investigations now in progress in the San Fernando branch of the department. The title of the post was changed to Government Geologist, Mines Department.

I have the greatest pleasure in recording the very able and loyal assistance I have received from the members of the staff.

A. P. CATHERALL, Inspector of Mines.

15th May, 1925.

API ENDIX A.

No.	Companies.	on v	enure of lands which took place.	Disposal of oil.	Remarks.
1 Tri	<i>,</i>	Crown lands under lease Private lands	Fyzabad, Barrackpore Guayaguayare Barrackpore	Pumped to the Company's refinery at Pointe-a-Pierre, and there refined. Most of the production is exported in bulk	made and refined at Pointe-a-Pierre. Very great
	ited British West Indies Petroleum Syndicate, .imited	Crown lands under lease	Los Bajos .	Sold to United British Refineries, Limited	extended. A well was also drilled on private lands at Guayaguayare without striking oil. No drilling except at Los Bajos. This Company proposes to relinquish a large part of its holdings
3 Uni	ited British Oilfields of Trinidad, Limited	Crown lands under lease	Point Fortin, Morne L'Enfer Reserve	Sold to United British Refineries, Limited	in the near future. Drilling continued on Crown lands at Point Fortin and on Parry lands area.
4 Trii	nidad Central Oilfields, Limited	Private lands Crown lands under lease	Point Fortin Tabaquite, Mayaro Guapo	Exported	Drilling was continued on the Tabaquite field during the whole of the year and a fair production obtained. A number of test wells were also drilled in dew districts.
5 Trii	nidad Lake Petroleum Company, Limited	Private lands .	Brighton .	The bulk of the production is exported to the United States of America	
6 Pet	roleum Development Company, Limited	Crown Lands under lease	Morne L'Enfer Forest Reserve		Drilling on Lots 1 and 4 with very satisfactory results.
7 Apo	ex (Trinidad) Oilfields, Limited	Crown lands under lease and private lands			Second largest producing Company in the Colony Very active drilling programme has been under taken and the field largely extended.
8 Kei	rn Trinidad Oilfields, Limited	Private lands .	. Guapo, Rousillac .	Sold to United British Refineries, Limited	Development of Perseverance Estate, Guapo, con tinued during the whole of the year. Drilling commenced on Boodhoodsingh Estate near La Bree in January and continued to the end of the year
	neral Petroleum Company of Trinidad, Limited	Private lands .	Fyzabad, Penal and San Franciqu	Sold to United British Refineries,	Drilling was carried out on the Tyzabad and Pena fields with a fair production from the former
	nidad Petroleum Development Company, Ltd.	Private lands .	San Fernando .	. Sold to Trinidad Leaseholds, Ltd.	This Company was originally under the control of S. Pearsons and Sons, Ltd. During the year the British Controlled Oilfields, Ltd., acquired the interests of this firm. Drilling operations were suspended for a great portion of the period.
12 Trii 13 Pet 14 Trii	nidad Freeholds, Limited roleum Options, Limited nidad Friendship Petroleum Company, Ltd	Private lands . Private lands . Private lands .	Fyzabad . Fyzabad .	Sold to Trinidad Leaseholds, Ltd. Sold to Trinidad Leaseholds, Ltd. Sold to Trinidad Leaseholds, Ltd.	Shut down during whole of period. Producing only. Drilled one well and produced from two others. Producing only.
15 Bri	tish Controlled Oilfields, Limited	Crown lands under Prospecting Licence	Oropuche .	Sold to Trinidad Leaseholds, Ltd.	Continued drilling during the year with fair success.
17 Tra		Private lands . Private lands .	Fyzabad .	. Barrelled and sold locally	Producing only. Producing only. Drilled one well unsuccessfully during the year. A very small production was obtained from the existing wells.

APPENDIX B.

Daily average number of persons employed in Oilfields and Quarries and the quantity and value of minerals obtained during the year ended 31st December, 1924.

Minerals.		Daily average number of persons employed.		Total.	Quantity.	Approximate			
	-	· · · · · · · · · · · · · · · · · · ·		Males.	Females.			value.*	
Oil			••	3,503	68	3,571	4,056,612 Barrels	£ 1,001,575	
Asphalt	••		• •	1,033	12	1,045	223,867 Tons	€ 139,917	
Private Qu Gravel		mestone,		308	103	411	150,142 Tons	<i>f,</i> 19,072	
Governmen stone,	. •	es (Lime-		242	63	3°5	47,947 Tons	£ 6,327	

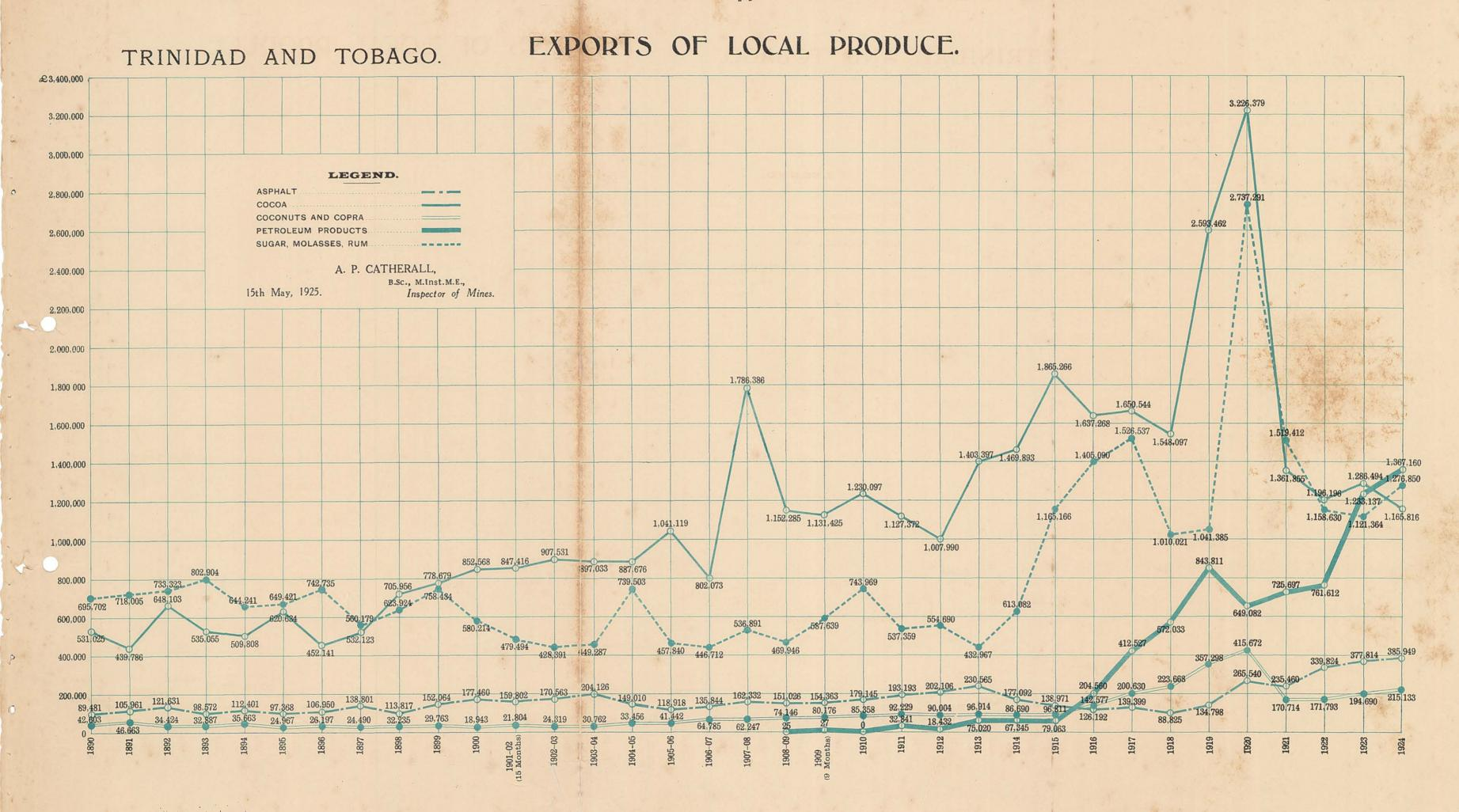
^{*} N.B.—The values in this column are those returned by owners and managers, and represent the value at the place of production.

APPENDIX C.

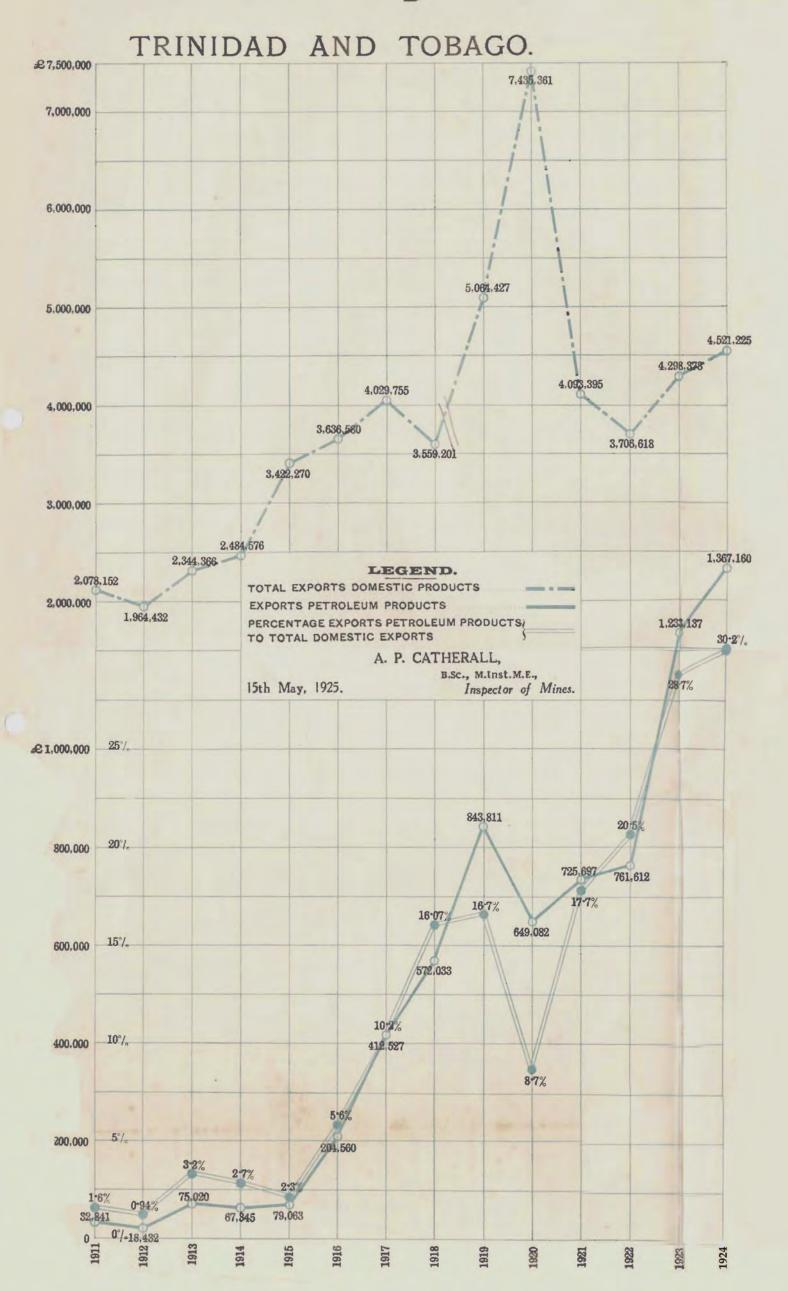
Comparative statement of oil produced, refined and exported year by year since the inception of the Petroleum Industry in the Colony.

Year.		Production Quantity of Crude Oil refined in barrels.		refined	Quantity of Crude oil and Refined oil exported in barrels		
				! !			
1905 to Marc	h 31st, 19	910		10,541	••		••
1010-1011	••	• •		125,112	••		
1911-1912	• •	••	••	285,307	Previous to 1912 to 1913	37,842	219,582
1912-1913	• •	• •		503,616		9,484	122,734
1913-1914	• •	• •	• •	643,516		35,061	387,719
1914-1915		• •		1,050,112		41,413	348,351
9 months ended December, 1915		• •	671,125		58,437	408,188	
1916	• •	• •	••	927,877		107,822	975,142
1917	41.0	• •	••]	1,602,312		505,002	1,079,369
1918	• •	• •		2,082,068		2,106,369	1,305,407
1919	• •	••	İ	1,841,047		1,149,943	1,406,264
1920		• •		2,083,027	•	1,395,487	1,034,907
1921	• •			2,354,160		1,806,016	1,223,346
1922		• •	• •	2,444,752		1,820,018	1,615,740
1923	• •	• •		3,050,872		2,360,279	2,432,470
1924	••	••	•-	4,056,612		3,433,902	3,224,529
				23,732,056		14,867,075	15,783,748

A

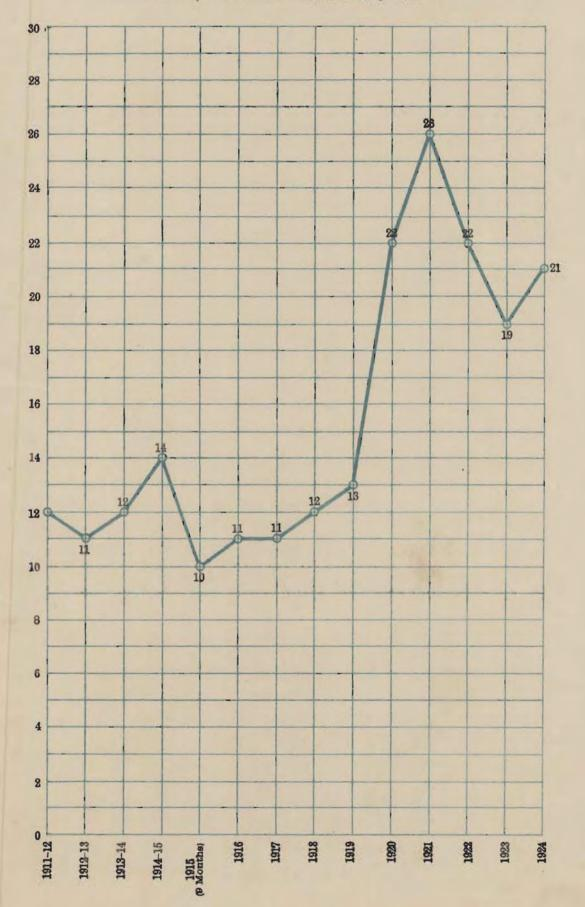


B



C

Curve showing the number of Oil Companies that have operated annually in the Colony from 1st April, 1911, to 31st December, 1924.

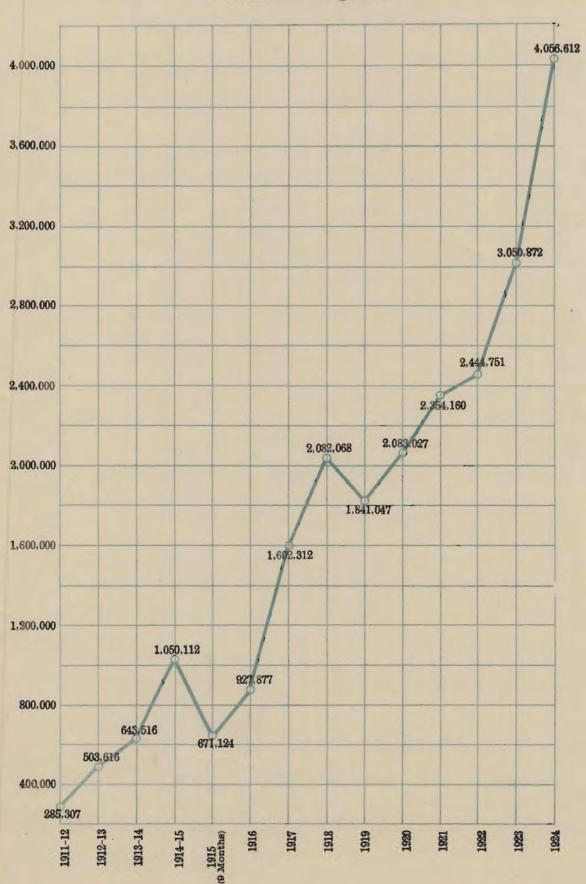


APPENDIX-D.

D

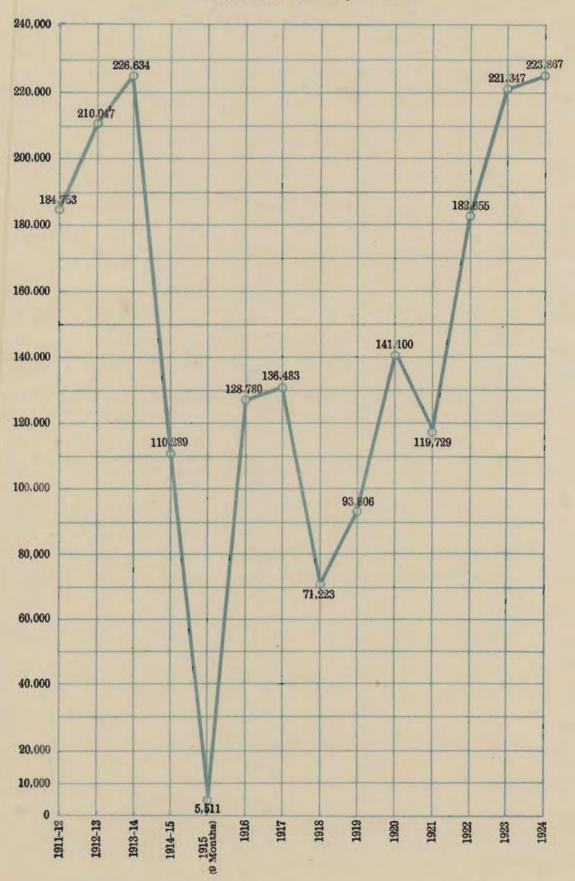
TOTAL ANNUAL PRODUCTION OF CRUDE OIL IN BARRELS.

One barrel=35 gallons



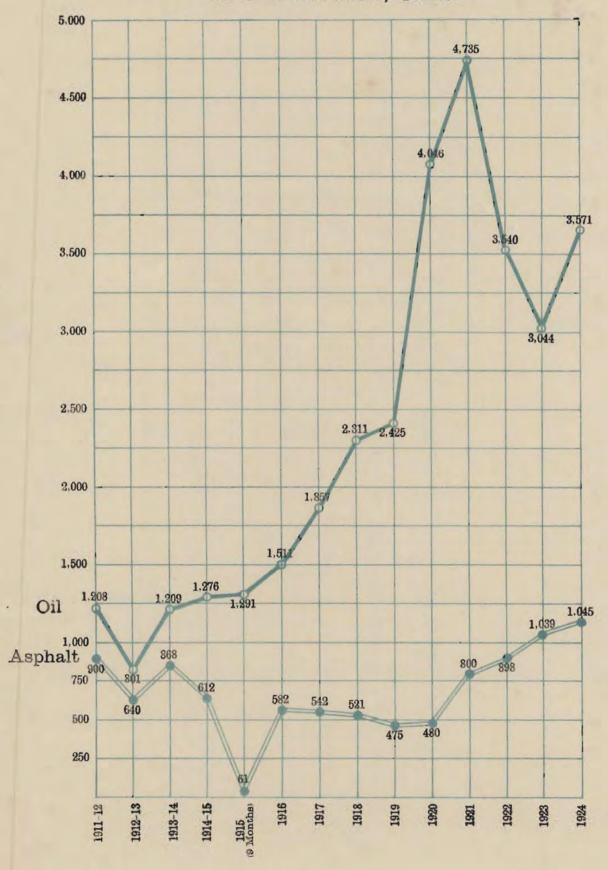
E

Curve showing yearly output of Asphalt from the Colony in Tons from 1st April, 1911, to 31st December, 1924.



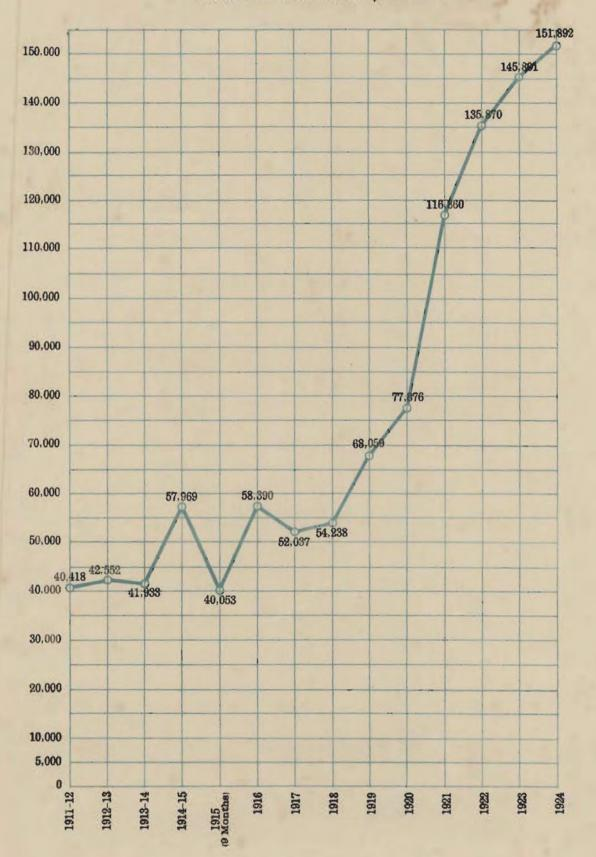
F

Curve showing comparison of daily average number of persons employed in the Oil and Asphalt Industries of the Colony from 1st April, 1911, to 31st December, 1924.



G

Curve showing yearly total number of feet drilled in the Colony from 1st April, 1911, to 31st December, 1924.



Curve showing the yearly total quantity of Minerals quarried and a comparison of the daily average number of persons employed in Quarries in the Colony from 1st April, 1911, to 31st December, 1924.

